




FLITZER FLUGZEUGWERKE NORDATLANTISCHES ABTEILUNG

FIRE IN THE WALL!



HERE IS THE FIREWALL THAT I AM WORKING
ON. I HAVE MADE SOME SMALLER CHANGES.
1. WIDER ENGINE BEARER. 2. AN EXTRA HORIZONTAL BEAM SO THAT IF USED THE STARTER MOTOR COULD PROTRUDE THROUGH THE FIREWALL AND BUILD



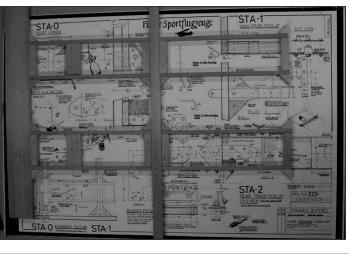


A "BOX" AROUND IT. HOWEVER NOTHING WITH THE DIEHL CASE IS WRITTEN IN STONE. HERE SHOWN MOSTLY FOR POS-SIBILITIES OTHER THAN THE ORIGI-NAL STUDS.

RELAX, HEELS ON THE TABLE!

WORKED OUT THE HEEL BOARDS AND THE 2 FIRST CROSS BEAMS STAO AND STA1. THE PIECES ARE SLIGHTLY LONGER THAN THEY SHOULD BE SO THEY CAN BE TRIMMED DOWN WHEN FITTING THEM INSIDE THE FUSELAGE.





FLITZER FLUGZEUGWERKE NORDATLANTISCHES ABTEILUNG BUILDING GOING TO AN ELEVATED MOMENT!





ELEVATOR TRIAL FITTED. ELEVATOR AND TAIL PLANE SPAR GET-TING READY FOR GLUE (DRY RUN HERE). ELEVATOR AND TAIL PLANE SPAR ARE SIMILAR BUT NOT IDENTICAL TO EACH OTHER THE TAIL PLANE RIB AND ELEVATOR RIB COULD BE SEEN TO THE RIGHT.



PARTS FROM THE PAST!

HERE IS THE TAIL GROUP USED ON THE MODEL. DOES LOOK SIMILAR DOESN'T IT! HOWEVER IT WAS MUCH MORE DIFFICULT TO BUILD SINCE THE HANDS WERE 8 TIMES BIGGER WHEN BUILDING A 1/8TH SCALE MODEL!

